St. Andrews Scots Sr. Sec. School

 9^{th} Avenue, I.P. Extension, Patparganj, Delhi-110092

Session: 2024-2025

Class: III Lesson -6 Subject: Science

Organ and Organ System

- · Reading of the chapter
- Explanation (will be done in class)

(Textbook Exercises)

A. Tick the correct answer

- **1.** (c) Heart
- **2.** (a) 206
- **3.** (a) Excretory system
- **4. (b)** Left

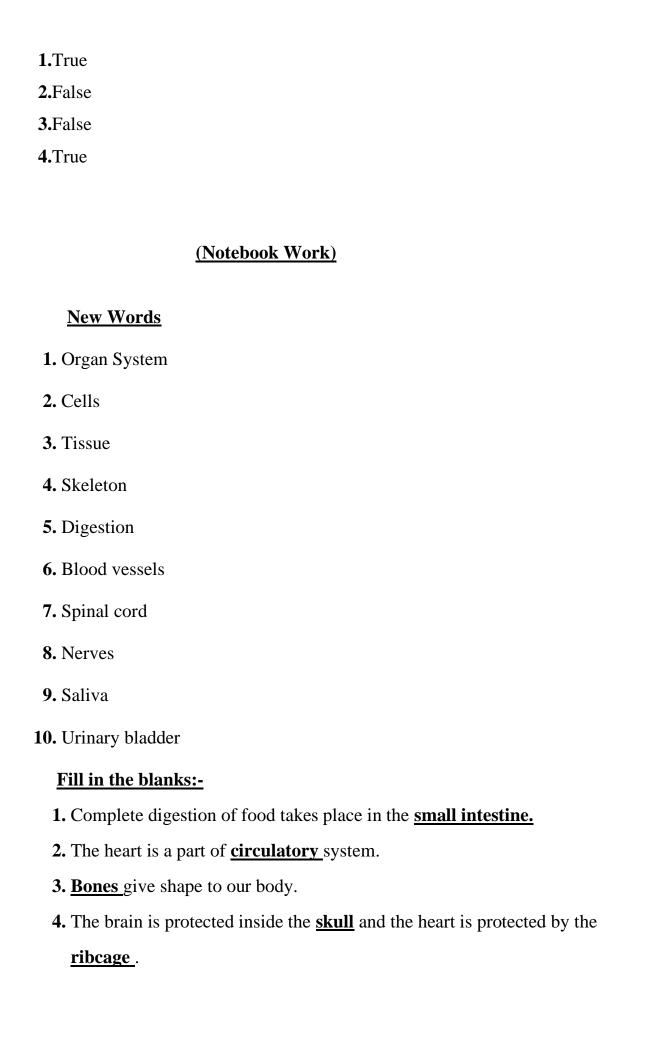
B. Fill in the blanks

- **1.** Small intestine
- 2. Circulatory
- 3. Bones
- 4. Skull, ribcage

C. Circle the odd one out

- 1. Brain
- 2. Windpipe
- 3. Heart
- 4. Sweat

D.Write True or False



Defines

- **1. Saliva-** The liquid which is produced in mouth.
- **2. Blood vessels** Tube that carries blood throughout the body.
- **3. Digestive juices** Juices given out by certain organs that help in digestion of food.
- **4. Respiratory system** Connected with breathing.

Short answer questions

1.Define cell.

Ans. The cell is the smallest and most important unit of our body.

2. Name the organ that pumps blood to all parts of the body?

Ans. Heart

3. Name the organs of the excretory system?

Ans. Kidney, ureters, urinary bladder and urethra.

4. What is digestion?

Ans. Digestion means to break down food into simpler form so that it can be used by the body.

Long answer questions

1. Name the organs of nervous system and explain the function of each.

Ans. Brain- controls all the actions and reactions of the body.

Spinal cord – connects all parts of the body.

Nerves- carry message to and from the brain.

2. How does the skeleton help us?

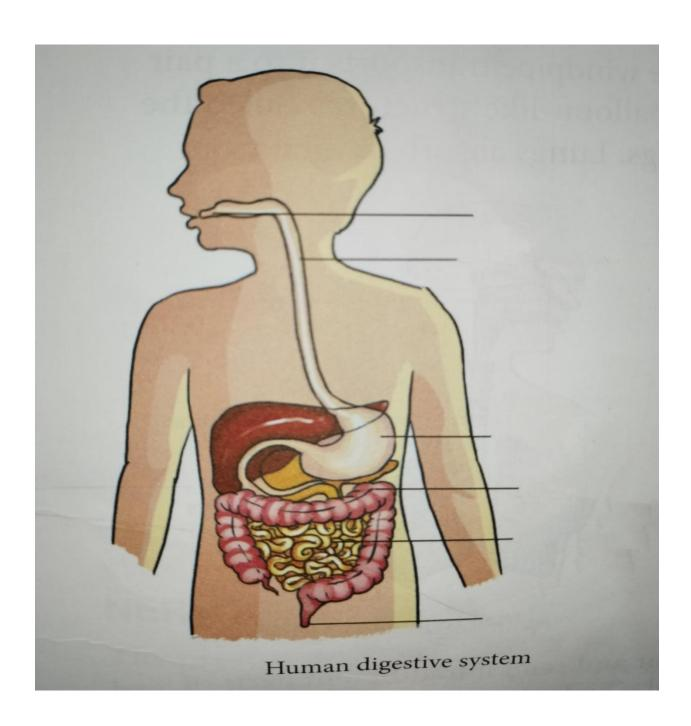
Ans. The skeleton help us in many ways -:

- a) It gives shape and support to our body.
- b) It protects internal organs.
- c) It help us to move.

2. How does the circulatory system work inside our body?

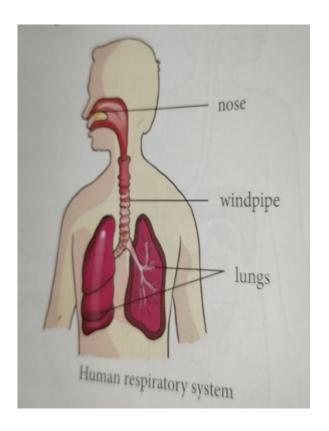
Ans. Blood helps to transport food and oxygen in our body. Heart pumps the blood and blood vessels carry the blood to all parts of the body .

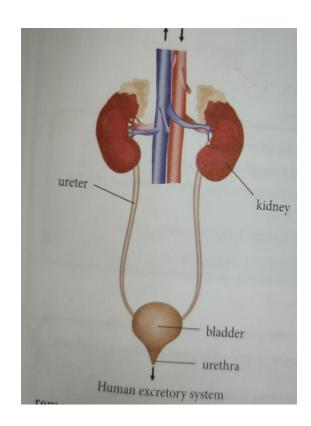
3.Label the parts of digestive system .



Draw the neat and well labelled diagram of:

- 1. Human Respiratory System
- 2.Human Excretory System





Activity

Collect and paste the pictures of **five sense organs** (eyes, ear ,nose, tongue and skin) in your science notebook.